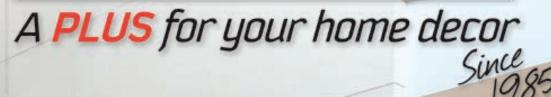


Mantels



4-faces











Wall Shelves

IANUFACTURED IN QUEBEC

NON-COMBUSTIBLE PRODUCTS



## Change your decor as little as one hour!

In one hour, you can bring new life to your stove or fireplace. You can easily do it yourself or have it done by a professional. See details on page 27.

## Before After Before After ET. 81 . 10 HFP 3052 SFP 2054 HP 1070 P 4017 HP 3094 BKS 3056 CFP 1092 CVFP 1063 12 BKS 3075

#### **CONTENTS**

Page 2 : Before-After

Page 3 : Micro-Rock

Page 4 et 5 : **Prestige Series** 

Page 6 : **Prestige Series** 

Page 7 : Wall Shelf Series

Page 8 et 9 : Zen Series

Page 10 et 11 : Wall Covering Series

Page 12 et 13 : 4-faces Series

Page 14 et 15 : Creation Series, ornaments

Page 16 et 17 : Selection Series, ornaments

Page 18 et 19 : Harmonie Series, ornaments

Page 20 et 21 : Varieties Series

Page 22 : Wood Imitation Series

Page 23 : 3-faces Series

Page 24 : Lighting systems

Page 25 : Finish colors

Page 26 : Distances, measurements table

Page 27 : Installation tips

Endos : Our Series. Contact-us

Icon :



Come see it in our Laval Showroom

# A FIRE RESISTANT TECHNOLOGY

Harder than conventional molded plaster, **Micro-Rock**<sup>®</sup> is a composite of fire resistant products, is very resistant to heat, is elegant and has a very competitive price. Because it is non-combustible, it can be installed close to your fireplace without having to worry about the norms that insurance companies impose on you. The product makes all cabinet makers embarrassed because they cannot imitate our product with the same quality finish and low price as we do. Also, **Micro-Rock**<sup>®</sup> is built to be painted (1) as often as you would like. When ordering faux-finishes you can give the look of wood, marble or granite etc.

(1) It is recommended to use a sealer and a latex acrylic paint of good quality.

The architectural stone-finish made an amazing market entry with 5 very distinct colors, with prices more competitive than ever. Closely resembling a stone look, except for price and weight, it is also easy to work with.

By always being ahead and listening to customer requests, and to fulfill the increasing demand, we created products, such as the Prestige Series, Varieties Series, 3-faces and 4-faces Series, Zen Series and Blocks to cover your walls and to bring more beauty to your decor.

With a large selection of products, the **FINI-PLUS** mantels are easy to install and one will surely fit your home. You may add a personal touch by choosing any of the optional ornaments that will make your mantel unique. Remember that the posts of your mantel can be cut to the height of your choice with a handsaw or grinder, and the posts can be moved sideways to fit basically any fire place on today's market.

With the **FINI-PLUS** specialists, you are free to choose the product that suits your decor. You are the one who chooses the style for your fireplace. You just have to select the top, the posts and the ornaments of your choice and make sure it correctly fits your fireplace by referring to the measurement table on page 26.

#### THE LOGICAL CHOICE IN MANY WAYS ...

- Ecological, elegant, safe, affordable
- Made of non-combustible materials
- The only mantels approved by ITS/Warnock Hershey
- Made to be painted (100% acrylic latex)
- Available in several stone colors or faux-finishes
- Quick and easy to install
- Micro-Rock<sup>®</sup> is a guaranteed product
- 100% Canadian product
- We can custom make to suit your needs
- You can combine both, Harmonie and Selection Series

### Multi-Purpose and innovative since 1985

#### The best is possible, at better prices.

At **FINI-PLUS**, it is an art that we have mastered throughout the years enable us to grown successfully since 1985 through many years of research and innovation, has allowed us to become one of the largest manufacturers of non-combustible mantels in North America. Originally, our goal was to offer a range of products that would reach the highest expectations and would allow the consumer to build a mantel that would answer their needs. because of the range of tops and posts, there is almost an unlimited number of possibilities. We wanted everything to be done in a simple, yet efficient way.

«After all these years of research, we have now achieved our goal»





EL.

VFP 7021 Sauvignon Top, P4 Posts, Castle blocks on top and marble base







Visit www.fini-plus.com for more models and ideas

### Give grand scale to your room

A winning combination of mantel pieces and stone blocks. A personalized design for your taste and budget!



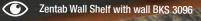
Create an additional ambient lighting system with the majority of our mantels. See details page 24.





## - Wall Shelf Series

Our non-combustible shelves will undoubtly create a safe and beautiful change by diverting the heat away from a television or artwork.





the der

Wall Shelf Series Starting at

\$499


to change without notice





## Zen Series

### Visit www.fini-plus.com for more models and ideas





CUSTOM MODULAR ZFP 3074 + BASE (OPTION)

09



### No need to reinforce the walls and the floors. Add a 3D appearance to your wall

## You can now create your own stone wall with our blocks, improving the appearance of your room

 Standard Block: (10" x 18" x 3/8"= 1.25 sq.ft.)
 \$2999<sub>sq.ft.</sub>

 Oversize Block :
 \$3999<sub>sq.ft.</sub>

 3D Block :
 \$4999<sub>sq.ft.</sub>

 Transport, taxes and installation extra. Prices are subject to change without notice.











### Visit www.fini-plus.com for more models and ideas





4-faces starting at : \$13999 Standard measurements, see page 26 transport, installation, taxes and options extra. Prices are subject to change without notice.



Many different option are available for the tops of the Louis XV Series... Visit www.fini-plus.com/creation Creation Architectural stone-finish or to paint : 1 top and 2 posts included : \$2499 Ornaments starting at : \$149 C Par: \$55 ch Slob : 110 C. Bar : \$55 ch. Slab : 119 Transport, installation, taxes extra. Prices are subject to change without notice.

## **Ornaments** and options

6<sup>3/4</sup>"



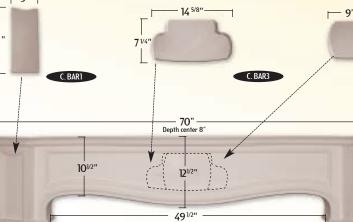
1) 1/2

8

⊢ **1**<sup>3/4</sup>"

C. LION

C.F.LOUIS XV





\* MEASUREMENTS SHOULD BE ACCURATE WITHIN 1/8 OF AN INCH.

Top and posts **⊢** 5″ ⊣

Write your measurements : p.27 Installation guide : p.27 Stone-finish colors : p.25

Τ 71/4"

C. BAR2


C.T.LXV

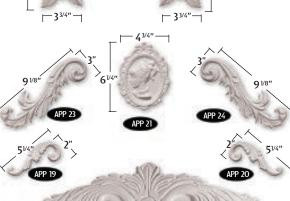


Selection Architectural stone-finish As many combinations as your Or to paint : 1 top and 2 posts included : imagination can create by S.T2 : \$1224 Ornaments : \$20 to \$253 Wall mount : \$55 to \$149 combining series! Transport, installation, taxes extra. Prices are subject to change without notice. Top and posts Ornaments - 7<sup>1/2"</sup>-1 70" S. T1 93/4" 62<sup>3/4</sup>" 65" 5″ ⊢7<sup>1/2</sup>″⊣ 60″ · Γ S. T2 6<sup>1</sup> 57 3/4". 37 61/4" 60" Depth :3"|↓ ⊨ 6" APP 27 70″ \_712" 123/4" 64" -S.T3



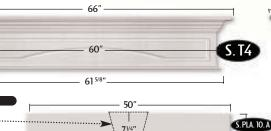












65 3/4"

48"

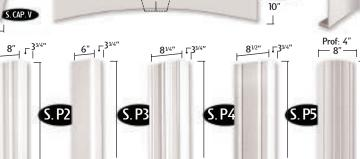
51/8"

48"

51/2'

7 1/2"

41/2"



48"

6

10'

| † 4<sup>1/2‴</sup>

\* MEASUREMENTS SHOULD BE ACCURATE WITHIN 1/8 OF AN INCH.

9<sup>3/4</sup>" 4<sup>3/4</sup>"

5<sup>1/4</sup>″

93/8"

41/2"

141/2"

S. SUP \*5

123/4"

OPTION FOR SLAB

- 9"

L 5"

31/2"

S. P1

⊥ 8″

101/2"

48"

41/2"

-712-

51/4"

48"

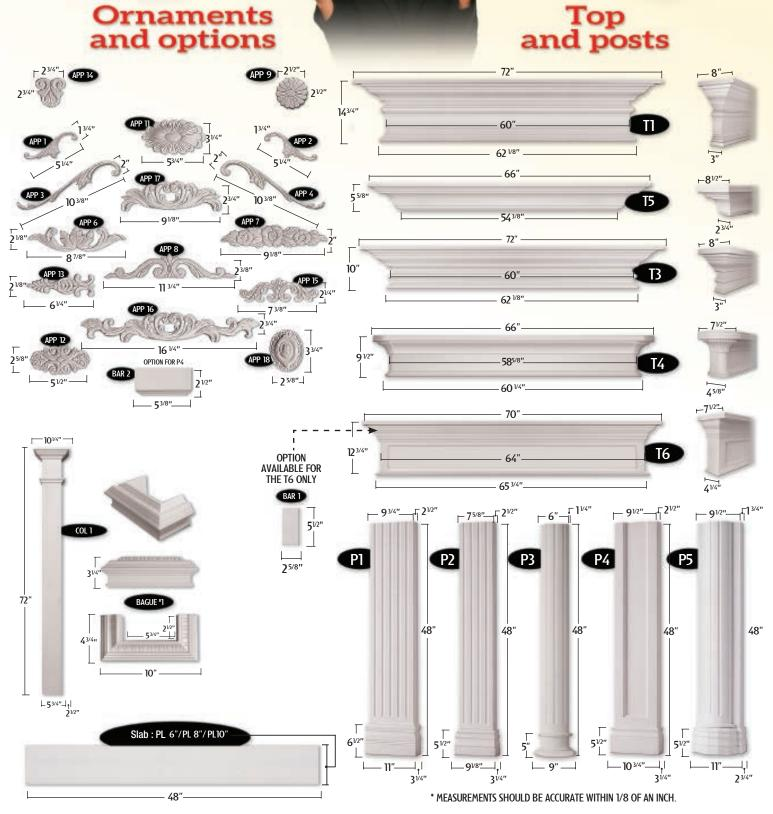
23/4



Harmonie Architectural stone-finish or to paint : 1 top and 2 posts included : T5 : 999\$, T1-T3-T4-T6 : 1,299\$ Ornaments : 15\$ to 25\$ Transport, installation, taxes extra. Prices are subject to change without notice. Bar : 20\$ to 30\$

As many combinations as your imagination can create by combining series!

### Ornaments and options



## **Varieties Serie**

## Elegant mantels with a good choice of overmantle options.





VFP 7001 Le Sauvignon




VFP 7018 Sauvignon Cabinet with Paradise post curved



VFP 7016 Sauvignon with P4 Post and Curved slab







Visit www.fini-plus.com for more models and ideas

VFP 4109 Le San Francisco





Varieties Series starting at :

Transport, installation, taxes and overmantle extra. Prices are subject to change without notice.

\$

## - Wood Imitation Serie

This is not wood, it is a non-combustible product!

Stunning wood imitation. Mantels, wall-covering planks and shelfs. 3 colors to choose from: F11 Grey , F12 Brown or F14 Milk Coffee

**GRPLAQF 1** 

**GRMANFF 1004** 







## Architectural Stone-finish

## This stone-finish is available for all the FINI-PLUS products

### Available in 5 colors!

Our Micro-Rock® technology allows us to reproduce the architectural stone. The only difference you will see is the weight and price!

# 3 Off White







#2

Charcoal



The colors are for guidance only and may vary. To order, please use the samples on store.





## 😽 Measurements Table



#### POSTS CAN BE MOVED SIDEWAYS FOR A PERFECT FIT.

THE MEASUREMENTS ARE AN IMPORTANT PART OF ANY TYPE OF INSTALLATION! (WOOD BURNING, GAS BURNING, ETC.)

Keep in mind that wood mantels have clearance restrictions for wood and gas fireplaces. MICRO ROCK ® is not affected by those restrictions. Please, do not hesitate to visit our website for information at www.fini-plus.com

Harmonie and Selection posts can be used in any combination.

#### OPTION: CERTAIN TOP MODIFICATION ON REQUEST

#### STANDARD TOP

	STANDARD MEASUREMENTS					
•	Monocoque : L H D 64" x 50" x 4" Interior hole at your measure Option : notch					
	Modular : L H D Top : 60" x 5 <sup>3/4</sup> "x 5" Posts : 5 <sup>3/4</sup> "x 48" x 4" Distance between posts : 45 <sup>1/2</sup> "					
	<b>4-faces</b> pages 12-13 L H D 48" x 46" x 3"					

Interior hole according to your measurments. Option : notch and concave arch

CUSTOM MEASUREMENTS AVAILABLE

Top/post combination	Space between posts	Top/post S combination	pace between posts	Top/post combination	ace between posts	Top/post Spa combination	ce between posts
T1-P1	<b>40</b> <sup>1/2</sup> "	T4-P1	39″	T6-P3	52″	S. T2-S. P2	<b>45</b> <sup>3/4</sup> "
T1-P2	45″	T4-P2	<b>43</b> <sup>1/2</sup> "	T6-P4	45″	S. T2-S. P3	<b>41</b> <sup>1/4</sup> "
T1-P3	48″	T4-P3	<b>46</b> <sup>3/4</sup> "	T6-P5	45″	S. T2-S. P4	<b>40</b> <sup>3/4</sup> "
T1-P4	41″	T4-P4	<b>39</b> <sup>3/4</sup> "	T6-S. P1	48"	S. T2-S. P5	<b>4]</b> <sup>3/4</sup> "
T1-P5	41″	T4-P5	<b>39</b> <sup>3/4</sup> "	T6-S. P2	52″		
T1-S. P1	44"	T4-S. P1	42 <sup>5/8</sup> "	T6-S.P3	<b>47</b> <sup>1/2</sup> "	S. T3-P1	<b>44</b> <sup>1/2</sup> "
T1-S. P2	48″	T4-S. P2	<b>46</b> <sup>5/8</sup> "	T6-S. P4	47"	S. T3-P2	<b>48</b> <sup>3/4</sup> "
T1-S. P3	<b>43</b> <sup>1/2</sup> "	T4-S. P3	<b>41</b> <sup>1/8</sup> "	T6-S. P5	48″	S. T3-P3	52"
T1-S.P4	43"	T4-S. P4	40 5/8"		1	S. T3-P4	45"
T1-S. P5	44"	T4-S. P5	<b>42</b> <sup>5/8</sup> "	S. T1-P1	431/4"	S. T3-P5	45"
				S. T1-P2	<b>47</b> <sup>1/2</sup> "	S. T3-S. P1	48″
T3-P1	<b>40</b> <sup>1/2</sup> "	T5-P1	<b>34</b> <sup>1/2</sup> "	S. T1-P3	503/4"	S. T3-S. P2	52″
T3-P2	45"	T5-P2	39"	S. T1-P4	433/4"	S. T3-S. P3	<b>47</b> <sup>1/2</sup> "
T3-P3	48"	T5-P3	42"	S. T1-P5	433/4"	S. T3-S. P4	47"
T3-P4	41″	T5-P4	35"	S. T1-S. P1	<b>46</b> <sup>3/4</sup> "	S. T3-S. P5	48″
T3-P5	41″	T5-P5	35"	S. T1-S. P2	<b>50</b> <sup>3/4</sup> "		
T3-S. P1	44"	T5-S. P1	<b>38</b> <sup>3/8</sup> "	S. T1-S. P3	<b>46</b> <sup>1/4</sup> "	S. T4-P1	<b>40</b> <sup>1/2</sup> "
T3-S. P2	48″	T5-S. P2	42 <sup>3/8</sup> "	S. T1-S. P4	<b>45</b> <sup>3/4</sup> "	S. T4-P2	<b>44</b> <sup>3/4</sup> "
T3-S. P3	<b>43</b> <sup>1/2</sup> "	T5-S.P3	<b>37</b> <sup>7/8</sup> "	S. T1-S. P5	<b>46</b> <sup>3/4</sup> "	S. T4-P3	48″
T3-S. P4	43"	T5-S. P4	377/8"			S. T4-P4	41″
T3-S. P5	44"	T5-S. P5	N/D*	S. T2-P1	381/4"	S. T4-P5	41″
				S. T2-P2	<b>42</b> <sup>1/2</sup> "	S. T4-S. P1	44"
				S. T2-P3	<b>45</b> <sup>3/4</sup> "	S. T4-S. P2	48″
			-	S. T2-P4	<b>38</b> <sup>3/4</sup> "	S. T4-S. P3	<b>43</b> <sup>1/2</sup> "
		T6-P1	<b>44</b> <sup>1/2</sup> "	S. T2-P5	<b>38</b> <sup>3/4</sup> "	S. T4-S. P4	43″
		T6-P2	<b>48</b> <sup>3/4</sup> "	S. T2-S. P1	<b>41</b> <sup>3/4</sup> "	S. T4-S. P5	44"

\* N/A\*: non available. The thickness of the post should relate to the top selected. The SP5 posts cannot be installed with all tops because of its thickness (4 inches).

26

## 

#### INCLUDED IN YOUR INSTALLATION KIT ARE:

- 1 Installation guide with pictures and drawings
- 1 Sandpaper block
- 1 "L" shaped metal support 1" (2,54 cm) x 2" (5,08 cm) x 60" (152,4 cm)
- 8 x 1 5/8" (4,13 cm) gyproc screws
- 4 Caps (for paint finish only)
- 20 ml of the MICRO-ROCK' composite.
  - If you purchased a "Faux-Fini" you will also receive touch up paint for the Faux-Fini

Included with the stone-finish mantel : Powder to be diluted with some water

Your retailer is our best resource. With them, plan a visit in our showroom where all our old and new models are displayed, in order to facilitate your choice. We also make home visit if your are within 75 km of the center of Montreal, to take the appropriate measurements and make suggestions to help with your decisions.

Fini-Plus also offer installation services in conjunction with your retailer.

#### Handy tips

- Your wall should be 72 (182,88 cm) inches wide to avoid costly adjustments.
  The top of your mantel should be at +/- 54 inches. (137,16 cm)
- The highest part of your fireplace should not exceed 48 inches. (121,92 cm)
- Weight of the top varies between 40 to 80 pounds. (18 à 36 kg)
- Weight of a post varies between 12 to 24 pounds. (5 à 10 kg)
- · Working slowly and carefully often results in faster and better installation.
- If you follow the instructions in the installation guide, you will be able to remove your mantel in less then 5 minutes allowing you to either paint with no detailing to worry about, or go behind your wall to inspect the fireplace, the chimney etc...



#### Box sizes:

Top: 75" (190 cm) x 10" (27 cm) x 16" (43 cm) Posts : 51" (130 cm) x 12" (32 cm) x 12" (30 cm) The boxes and the Styrofoam block can be used as a workbench. See picture 3 and 4.

Cut posts by hand saw.When performing the installation, use the transport boxes as a workbench with the styrofoam blocks. N.B.: Do not leave any part of the post without support when you cut it. It needs to be flat everywhere and the cut shald be made in the middle of the styrofoam that you have placed underneath.



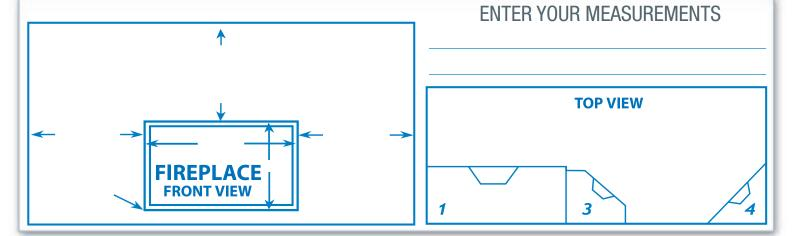
<ul> <li>Level</li> <li>Measuring tape</li> </ul>	<ul> <li>8-teeth/inch saw (for wood) or grinder with</li> </ul>
Drill with star bit	diamond blade without
<ul> <li>Star screwdriver</li> </ul>	segment.
<ul> <li>Flexible-metal</li> </ul>	Silicone gun
spatula tool	<ul> <li>Latex silicone</li> </ul>
Pencil	
	SILICONE
-	The second se
10	



You should adjust the back of the top and the post with the sandpaper block supplied. That way, you will not have to make silicone joints that are not as appealing or practical for the installation and would reduce its aesthetic design and cancel the warranty.







## **Discover our Series**

## As many combinations as your imagination !























**The only mantels** tested by ITS/WARNOCK HERSHEY that surpass the Canadian standard CAN/ULC-S114 and USA norm ASTM E 136 enabling you to install your mantel closer to your fireplace.



Conceived and manufactured in Canada

Home decor for all budgets and thousand of ideas at : www.fini-plus.com



## A PLUS for your home decor

Our address and showroom : 1140, Place Verner, Laval (Quebec) Canada H7C 0K9 Montreal : 514 592-9537 Toll free : 1 888 592-9537 E-mail : finiplus@fini-plus.com



Authorized retailer :



ANY KIND OF REPRODUCTION IS STRICTLY PROHIBITED WITHOUT THE WRITTEN CONSENT OF FINI-PLUS.